ECLIPSE OPEN SOURCE DEVELOPER REPORT

JUNE 2012

COPYRIGHT © 2012 THE ECLIPSE FOUNDATION ALL RIGHTS RESERVED

THIS WORK IS LICENSED UNDER THE CREATIVE COMMONS ATTRIBUTION 3.0 UNPORTED LICENSE. TO VIEW A COPY OF THIS LICENSE, VISIT HTTP://CREATIVECOMMONS.ORG/LICENSES/BY/3.0/ OR SEND A LETTER TO CREATIVE COMMONS, 171 SECOND STREET, SUITE 300, SAN FRANCISCO, CALIFORNIA, 94105, USA

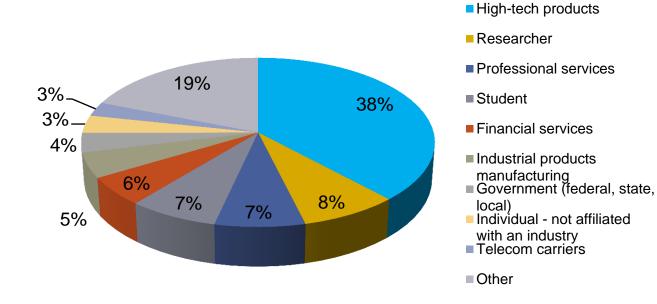
ABOUT THE SURVEY

- Survey was open to the Eclipse community from April 23 to May 15, 2012. The primary method for promoting the survey was news posting on eclipse.org home page, twitter, Facebook and forums postings.
- 840 individuals responded to the survey and 732 completed the survey. The results are based on the 732 completed survey responses.
- This report is a summary of the overall results. Some results of some questions only include the more popular options. In addition, not all the questions are reported. The details data is available at http://eclipse.org/org/community_survey/Survey_Final_Results_2012.xls or http://eclipse.org/org/community_survey/Survey_Final_Results_2012.xls
- Eclipse Foundation has run a similar surveys in previous years. Comparison in this report are from the results of these surveys.
 - 2011 <u>http://www.eclipse.org/org/press-release/20110610_survey.php</u>
 - 2010 <u>http://www.eclipse.org/org/press-release/20100604_survey2010.php</u>
 - 2009 <u>http://www.eclipse.org/org/press-release/20090527_survey09.php</u>
 - 2007 <u>http://www.eclipse.org/org/press-release/20071106_cbsurvey.php</u>

DEMOGRAPHICS

INDUSTRY

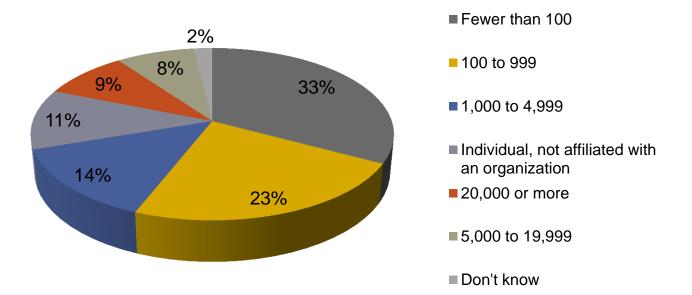
Which of the following most closely describes your industry? (Choose one.)



 Significant representation from software and hardware vendors creating high-tech products

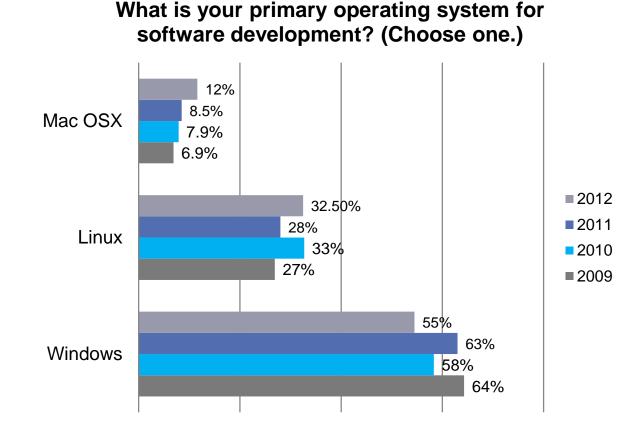
ORGANIZATION SIZE

What is your best estimate of how many employees work at your organization? (Choose one.)



WHAT ARE DEVELOPERS USING?

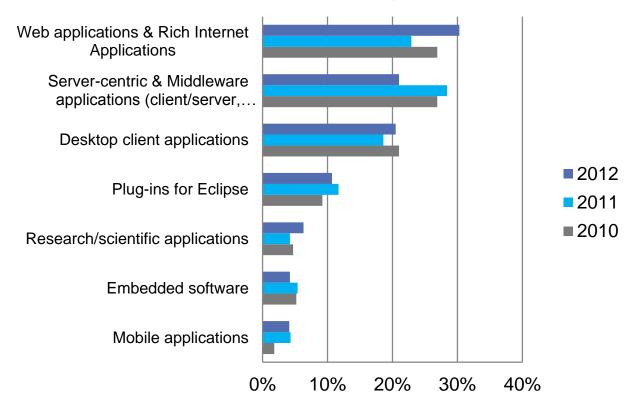
DESKTOP OPERATING SYSTEM



- ✓ 55% continue to use Windows; a decrease of 8% from 2011
- ✓ Linux usage increased 4.5% to 32.5%
- ✓ Mac usage increased 3.5% to 12%

TYPE OF SOFTWARE

What is the primary type of software you are personally involved in developing? (Choose one.)



PRIMARY APPLICATION SERVER

for deployed applications? (Choose one.) Apache Tomcat JBoss Jetty 2012 IBM WebSphere 2011 ■ 2010 Other (specify) Glassfish Oracle WebLogic 0% 5% 10% 15% 20% 25% 30% 35% 40%

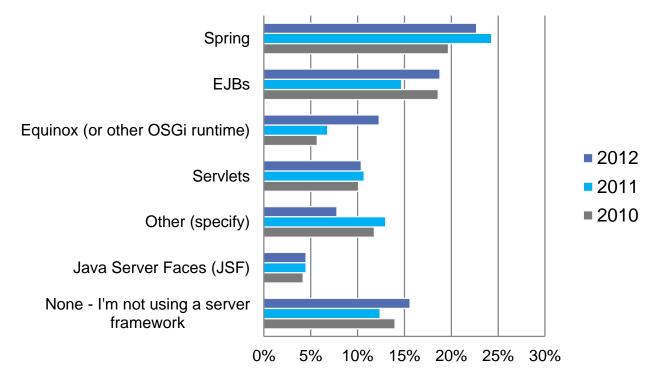
What is the primary application server you typically use

Apache Tomcat continues to be the most popular application server
Jetty usage almost doubled in 2012

Eclipse Open Source Developer Report 2012 6/7/2012

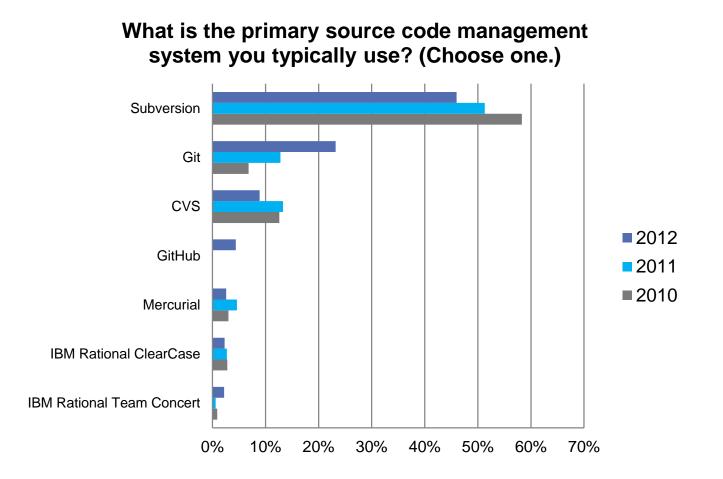
SERVER FRAMEWORKS

What is the primary server framework you use for deployed applications? (Choose one.)



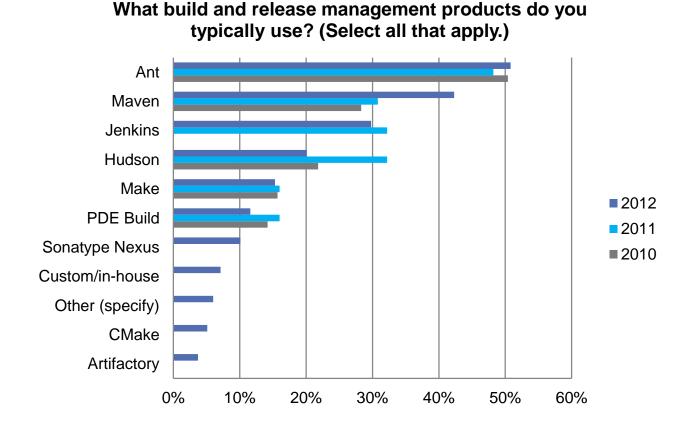
- Spring and EJBs continue to be the most popular server frameworks
- ✓ Equinox and OSGi usage increased by close to 2x in 2012

PRIMARY CODE MANAGEMENT



✓ Git and Github increased to 27% from 13% clearly showing momentum
✓ Subversion decreased in 2012 but still #1 SCM

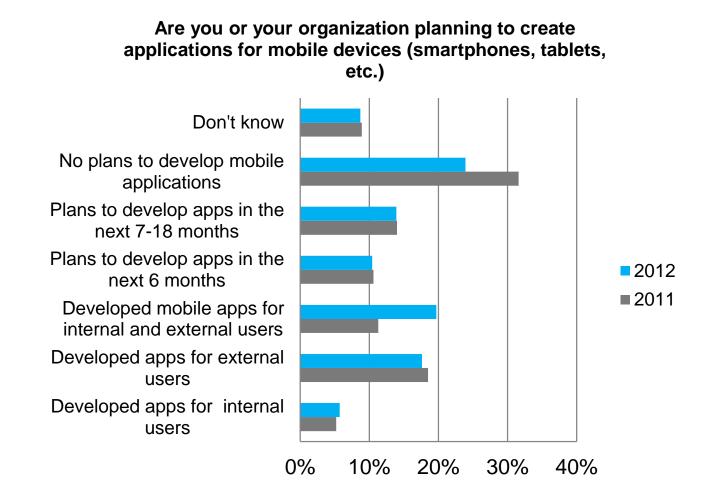
BUILD AND RELEASE MGMT PRODUCT



✓ Maven usage saw a significant increase going from 31% to 42%

MOBILE

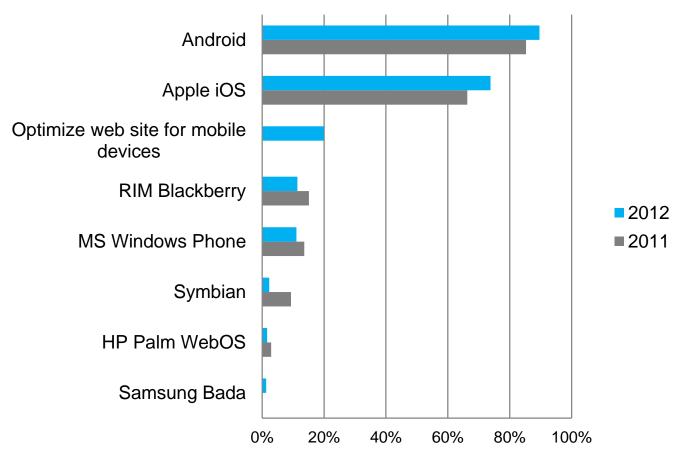
PLANS FOR MOBILE



43% have developed a mobile app for internal and external users
Only 24% have no plans for mobile apps; a decrease from 31.6% in 2011

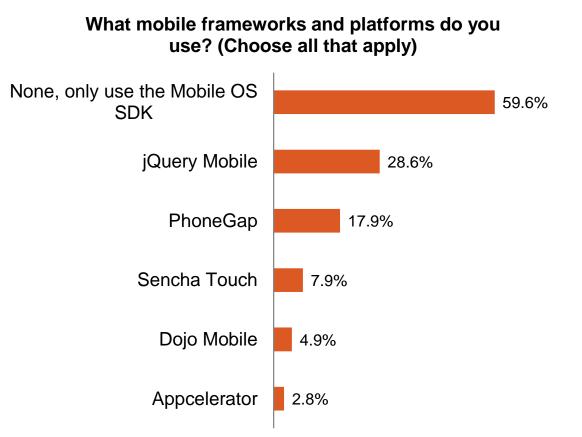
MOBILE PLATFORMS

What platforms are your targeting for your mobile applications? (Choose all that apply)



Android and Apple iOS continue to be the dominate mobile operating systems

MOBILE FRAMEWORKS



- Most developers are just using the SDK from the operating system vendor
- ✓ jQuery Mobile and PhoneGap are the more popular frameworks

ECLIPSE AND COMMUNITY PARTICIPATION

OSS CORPORATE POLICY

What best describes your organization's policy towards the use of open source software? (Choose one.)

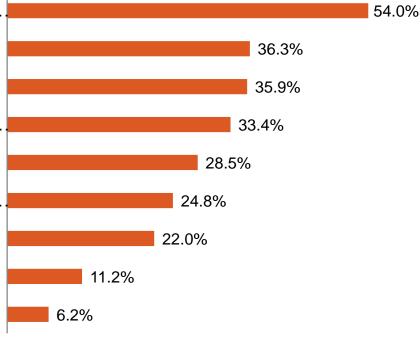
Has a business model that relies on open source software for its success Contributes significant development resources (contributors, committers and/or maintainers, project leaders) to at least one open source... Uses open source software and contributes 2012 back (through bug reports, code, resources) to 2011 at least one open source project community... 2010 Uses open source software, but does not interact with open source project communities in any way Does not allow the use of any open source software 0% 10% 20% 30% 40% 50%

> Corporate policies gradually become more positive towards open source participation

WHY CONTRIBUTE TO OPEN SOURCE

Why do you contribute or participate in an open source project? (Choose all that apply)

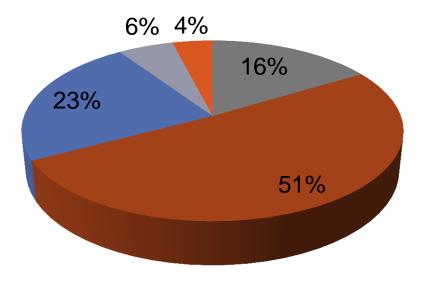
Like to give back and support open source... It is a great way to learn about new technologies I believe in the FOSS ethos/philosophy I needed a feature or bug fix in an open... I don't contribute to any open source projects Enjoy the interaction with my peers working on... Important for career development and resume Paid to contribute A good way to promote my consulting services



✓ 71% of developers contribute or participate in open source projects

PERSONAL TIME PROGRAMMING

Do you spend time developing software/applications on your own personal time? If so, how many hours a month do you spend involved in personal programming or side projects not related to your day job?



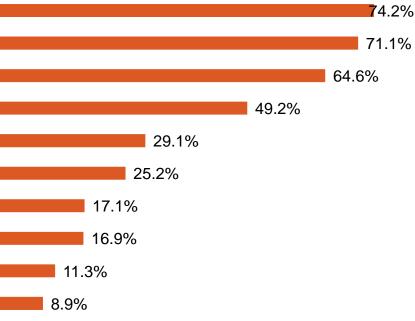
- Do not program on my own time
- Less than 20 hrs/month
- Between 20-40 hrs/month
- Between 40-80 hrs/month
- More than 80 hrs/month

Most developers (84%) spend personal time developing software

REASONS FOR PROGRAMMING ON PERSONAL TIME

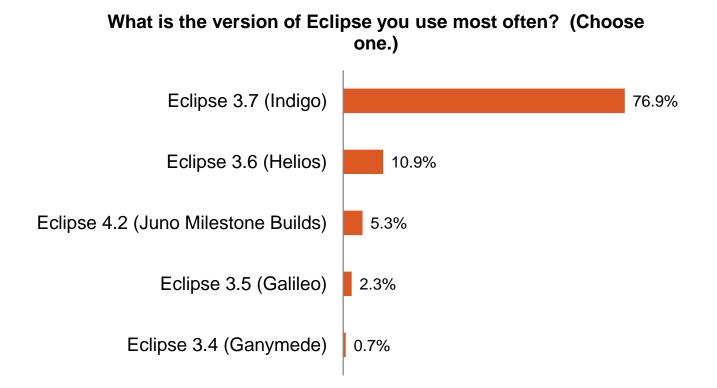
Why do you spend your own time developing software/applications? (Choose all that apply)

Enjoy programming and learning about new... Keep my skills sharp by learning new... As part of a personal hobby or pastime (e.g... To improve my own productivity at work. I contribute to open source projects. I'm developing an idea that could result in... I like the idea of creating an application,... To improve the productivity of others I work... I want to get a job as a professional...



Top 2 reasons for programing on personal time is to learn new technologies

ECLIPSE VERSION ADOPTION



 Eclipse community continues to migrate to new releases of Eclipse very quickly

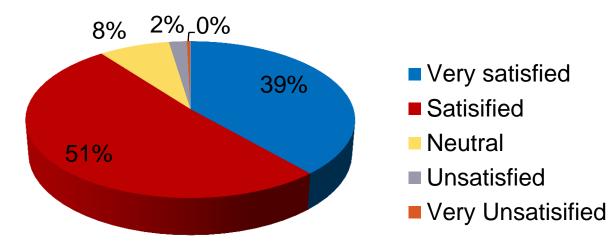
ECLIPSE COMMUNITY PARTICIPATION

In the last year, how have you participated in the Eclipse community? (Select all that apply.)

25.4%
17.8%
14.3%
11.5%
10.9%
9.7%
8.9%
6.7%
6.4%
5.6%
2.3%
1 .8%
6 4.8%

SATISFACTION

Overall, how satisfied are you with Eclipse? (Choose one.)



✓ Overall satisfaction remains high in the Eclipse community. 90% are very satisfied or satisfied.